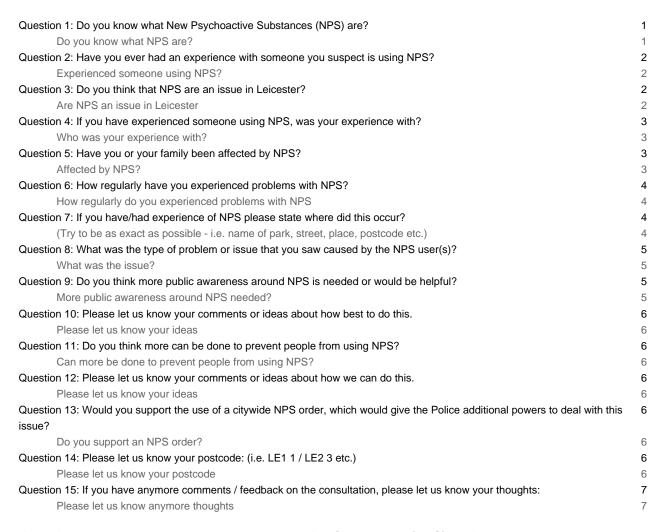
# New Psychoactive Substances (NPS) consultation : Summary report

This report was created on Tuesday 01 November 2016 at 16:57.

The consultation ran from 13/09/2016 to 31/10/2016.

#### **Contents**



## Question 1: Do you know what New Psychoactive Substances (NPS) are?

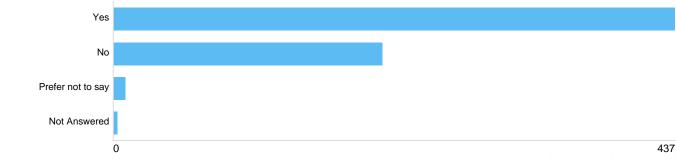
## Do you know what NPS are?



Option	Total	Percent
Yes	523	79.48%
No	108	16.41%
Not sure	24	3.65%
Not Answered	3	0.46%

Question 2: Have you ever had an experience with someone you suspect is using NPS?

## Experienced someone using NPS?



Option	Total	Percent
Yes	437	66.41%
No	209	31.76%
Prefer not to say	9	1.37%
Not Answered	3	0.46%

# Question 3: Do you think that NPS are an issue in Leicester?

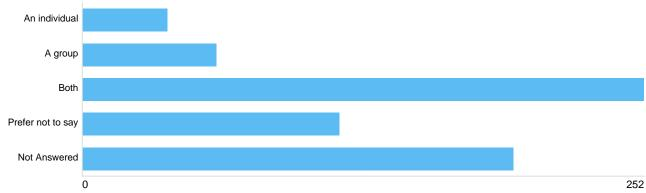
## Are NPS an issue in Leicester



Option	Total	Percent
Yes	505	76.75%
No	85	12.92%
Not sure	60	9.12%
Not Answered	8	1.22%

# Question 4: If you have experienced someone using NPS, was your experience with?

## Who was your experience with?



Option	Total	Percent
An individual	38	5.78%
A group	60	9.12%
Both	252	38.30%
Prefer not to say	115	17.48%
Not Answered	193	29.33%

# Question 5: Have you or your family been affected by NPS?

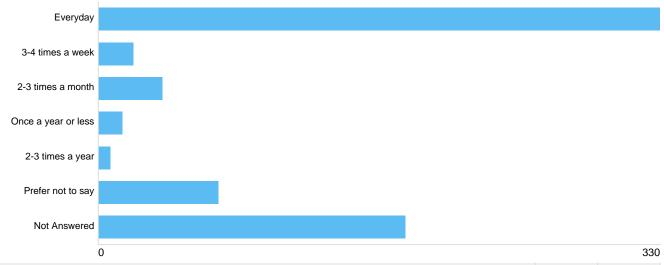
# Affected by NPS?



Option	Total	Percent
Yes	72	10.94%
No	481	73.10%
Prefer not to say	28	4.26%
Not Answered	77	11.70%

# Question 6: How regularly have you experienced problems with NPS?

How regularly do you experienced problems with NPS



Option	Total	Percent
Everyday	330	50.15%
3-4 times a week	20	3.04%
2-3 times a month	37	5.62%
Once a year or less	14	2.13%
2-3 times a year	7	1.06%
Prefer not to say	70	10.64%
Not Answered	180	27.36%

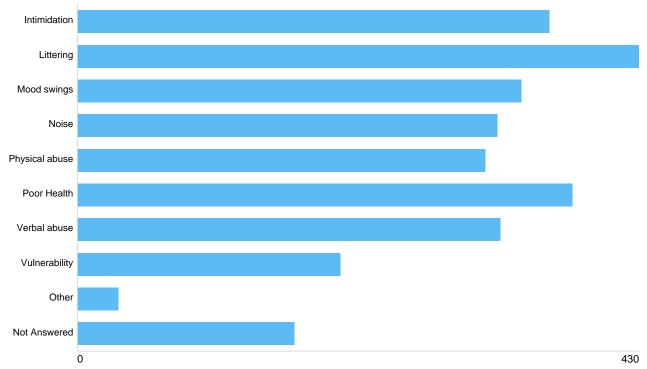
## Question 7: If you have/had experience of NPS please state where did this occur?

(Try to be as exact as possible - i.e. name of park, street, place, postcode etc.)

There were 190 responses to this part of the question.

# Question 8: What was the type of problem or issue that you saw caused by the NPS user(s)?

#### What was the issue?



Option	Total	Percent
Intimidation	361	54.86%
Littering	430	65.35%
Mood swings	339	51.52%
Noise	321	48.78%
Physical abuse	312	47.42%
Poor Health	378	57.45%
Verbal abuse	323	49.09%
Vulnerability	201	30.55%
Other	31	4.71%
Not Answered	166	25.23%

# Question 9: Do you think more public awareness around NPS is needed or would be helpful?

# More public awareness around NPS needed?



Option	Total	Percent
Yes	585	88.91%
No	50	7.60%
Not sure	18	2.74%
Not Answered	5	0.76%

# Question 10: Please let us know your comments or ideas about how best to do this.

# Please let us know your ideas

There were 112 responses to this part of the question.

# Question 11: Do you think more can be done to prevent people from using NPS?

## Can more be done to prevent people from using NPS?



Option	Total	Percent
Yes	579	87.99%
No	60	9.12%
Not Answered	19	2.89%

## Question 12: Please let us know your comments or ideas about how we can do this.

## Please let us know your ideas

There were 162 responses to this part of the question.

# Question 13: Would you support the use of a citywide NPS order, which would give the Police additional powers to deal with this issue?

## Do you support an NPS order?



Option	Total	Percent
Yes	566	86.02%
No	58	8.81%
Not sure	21	3.19%
Not Answered	13	1.98%

# Question 14: Please let us know your postcode: (i.e. LE1 1 / LE2 3 etc.)

#### Please let us know your postcode

There were 637 responses to this part of the question.

Question 15: If you have anymore comments / feedback on the consultation, please let us know your thoughts:

Please let us know anymore thoughts

There were 53 responses to this part of the question.